2024 Waste Disposal Galendar

designated bag to the collection area by 8:30 a.m. on the collection day.

Take your waste in the

It's against the law to leave recyclables with other waste!!

Each household may take up to five bags of combustible waste to the collection point each collection day. Miho Village Tie the designated bag and place it in the designated area.

Combustible waste Bottles, glass Metals Plastic containers and packages Paper containers and cartons Newspapers, magazines, cardboard Wed Thu Sun | Mon | Tue Fri Sat Sun | Mon | Tue | Wed | Thu Fri Sat Sun | Mon | Tue | Wed | Thu Fri Sat Sun | Mon | Tue | Wed | Thu Fri 3 5 3 3 5 4 6 1 6 4 9 10 13 5 8 9 10 11 5 8 9 10 12 13 6 Apr May JUI 12 17 15 15 16 17 18 19 20 13 15 16 18 9 12 13 14 14 **15** | 16 17 19 20 14 10 21 22 21 23 24 27 23 24 25 21 21 25 26 19 20 16 18 19 20 22 23 24 26 27 17 23 30 26 28 29 31 26 28 29 28 30 30 31 | Mon | Tue | Wed | Thu Fri Sat | Mon | Tue Wed Thu Fri Sat Wed Thu Fri Sat Sun | Mon | Tue | Wed | Thu Fri Sat | Mon | Tue 3 6 5 4 12 13 6 8 9 10 8 9 10 11 14 8 9 10 11 8 9 6 Aug Sep Uct Nov 20 13 14 15 16 17 15 17 18 19 21 13 18 19 10 16 15 16 12 13 15 16 14 20 21 24 25 26 27 28 22 23 25 22 23 19 24 22 23 20 24 26 20 18 18 19 17 29 29 28 29 30 31 29 30 31 24 26 30 Wed Thu Sun | Mon | Tue | Wed | Thu Sun | Mon | Tue | Wed | Thu Sun Mon Tue Fri Sat Fri Sat Sun | Mon | Tue Wed Thu Fri Fri 5 2 3 1 4 6 1 4 1 10 11 13 14 5 8 9 10 11 5 8 5 8 6 6 Dec Jan 12 15 15 Vlar 18 19 21 14 18 rep 9 11 12 12 15 16 10 14 14 24 21 25 26 27 28 21 22 24 25 21 22 19 22 19 20 19 16 18 16 17 18 31 28 29 31 23 25 26 28 29 30 26 30 25 26 29

*There is a special collection day on December 29 (Sun). *Please note that due to the New Year's holiday from January 1st to 3rd, the weekly collection cycle for all newspapers/magazines/cardboard and recyclables will begin on the second week of the month. Category **Disposal method** Example items

Combustible waste

Leftover food, grass dead leaves

Empty cans

gas cylinders for tabletop

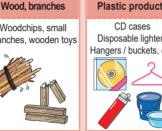
Soft drink cans

Food waste / waste













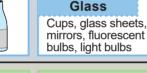
- Remove excess liquid from kitchen refuse. Harden excess cooking oil or soak it up with paper or cloth.
- Small branches must be no more than 50cm in length and 5cm in thickness and tied up in bundles when left at the collection point. However, to dispose of more than five bundles at once, please bring them to a collection center.
- Paper diapers must have excrement removed before disposal

Remove the caps from empty bottles and rinse them with water.

 Plastic products without a recycle mark, tissue paper, toilet paper, and post displaying personal information are classified as combustible waste.

Empty bottles Bottles, glass Liquor, beer, soft drink bottles







Small bowls, plates

- (Metal and plastic caps must be disposed of separately.) Wrap broken items like glass in newspaper or something similar when disposing of them to prevent injury.
- *It is dangerous to make holes in spray cans. Spray cans and gas cylinders for tabletop stoves can explode, so always make sure they are completely empty.
- Wrap sharp objects like blades in newspaper or something similar when disposing of them to prevent injury. Please make sure cans are empty and rinse them with water.
- Some small household appliances can also be disposed of in boxes at certain collection points.

Plastic containers and packages

Metals







Rice cookers, telephones,

hair dryers, toasters, etc.

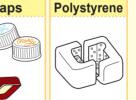




Metals

Saucepans, kettles, kitchen knives

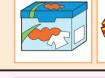




2 Item that fit into this category are marked with this symbol.

- These items must be emptied, rinsed with water and then drained.
- Generally collected at collection points. PET bottles are also collected on the collection day for plastic containers and packages. See the "PET bottles" section for disposal method.
- All caps should be removed for safety (including PET bottle caps).
- Dispose of any plastic products that are permanently or badly stained and any products that are made of plastic but are not a container or packaging as combustible waste.

Paper containers and cartons









Magazines





Cardboard









■ Ash

■ Bricks

New building materials

Saturday/

紙バック Item that fit into this category are marked with this symbol.

- Please remove anything attached to plastic waste if it is not paper. If it cannot be removed, dispose of the item as combustible waste. • Products processed with aluminium (the back side will be silver colored) should be disposed of as

(Newspaper and fliers may also be disposed of in paper bags from newspaper delivery shops.)

 Dispose of any paper product that is badly stained as combustible waste. Dispose of by folding and putting into piles no more than 50cm in length or width and binding with

Newspapers, magazines, cardboard

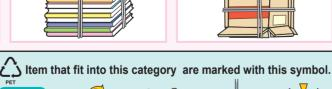
PET bottles



sauces, dressings,

Newspapers, Fliers





Remove the cap and label, rinse with water, then crush.



Make each bundle about 30cm tall.

Bundle newspapers (fliers), magazines and cardboard separately.

Remove plastic book covers from books.

The following items are not accepted

■ Motorcycles, tires, car batteries ■ Power cables, TV cables Fire extinguishers ■ Polystyrene (for industrial use) ■ Medical waste

■ Waste oil, paint

Directly taking items to the waste facility

An inquiry must be made for each instance of

■ Plastic sheets for agriculture ■ Propane gas containers ■ Roofing tiles (including thatched roofing)

■ Industrial refrigerators, vending machines ■ Concrete, cinder blocks Trash containing asbestos

■ Sinks, bathtubs, toilets

(plasterboard, insulation, etc.) *Check the Waste Classification Guidebook or contact us to inquire about items not listed above that do not fit clearly into a category. (Please secure all trash before transporting

 \odot Monday through Friday/ From 8:40 a.m. to 4:30 p.m. (Inquiries can be made at any time during these hours)

Oversized waste Take directly to the waste collection



Leisure goods

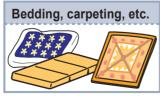


Make use of the recyclable collection activities by local groups!

 \odot Children's groups and other local groups register with the city and independently collect household recyclable waste.

 \odot These groups are awarded subsidies based on the quantity of materials they are able to gather.

Home appliances







Hours

The facility will need to confirm the source of the waste. Bring documents that identify the person bringing in the waste, where the waste Processing

Waste cannot be brought in on Saturday afternoons, Sundays, national holidays or from December 29th to January 3rd. ② Industrial waste: 200 yen per 10kg Special kinds of home appliances (TVs, air conditioners, refrigerators, freezers, 2. Transportation

it to prevent any scattering.)

washing machines, driers) 2,000 yen per item Accepted only in cases when retail stores won't accept them and Contact the collection center in advance regarding debris and parts of buildings.

Other There are cases where we are unable to accept waste that is difficult to process property.

Please utilize collection points whenever possible

Sanitation and Civil Engineering **Association of Edosaki District** ■ 424 Takada, Inashiki-shi, Ibaraki-ken

2029(892)2841 https://eiseidoboku.or.jp/

Illustration source: Ministry of Economy, Trade and Industry